

## KS6015 KS6050 / CS7050

Silicon Nitride Ceramic for Cast Iron



#### **Efficient and Reliable Cast Iron Machining**

Prevents chipping during scale removal and interrupted cuts Excellent wear resistance with reduced grain boundary phase



**KS6015** Wear Resistant Machining

**KS6050** General Purpose and Interrupted Machining

CS7050 High Speed Machining



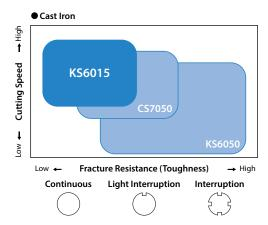


## KS6015

#### **Wear Resistant Machining**

Crystallization of grain boundary phase improves thermal conductivity

Excellent wear resistance with reduced heat at the cutting edge



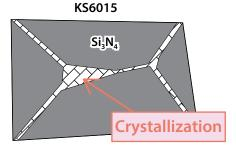


#### **Excellent Wear Resistance**

#### Crystallization of Grain Boundary Phase Provides Better Temperature Strength and Wear Resistance

**Grain Boundary Phase Comparison** 

- The grain boundary phase is crystallized
- Increased temperature strength prevents deterioration
- Improved thermal conductivity

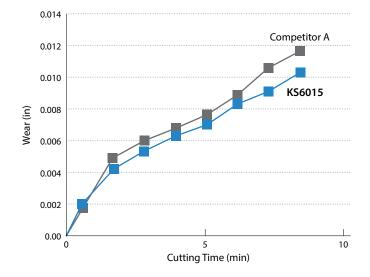


- The grain boundary phase is vitrificated
- Deteriorated by softening due to high temperature


# Si<sub>3</sub>N<sub>4</sub>

**Conventional Grade A** 

Wear Resistance Comparison (Internal Evaluation)



#### **Cutting Edge Comparison (after 8.5 min)**





K30013

Competitor A (Si₃N₄)

#### **Good Surface Condition**

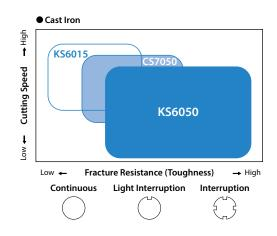
Cutting Conditions: Vc = 1,970 sfm, D.0.C. = 0.079",  $f = 0.012 \text{ ipr}, Dry Workpiece: } N0.45$ 



### KS6050

## 1st Recommendation for General Purpose and Interrupted Machining

High fracture resistance and wear resistance by reducing the grain boundary phase and high aspect ratio structure of  $Si_3N_4$ 



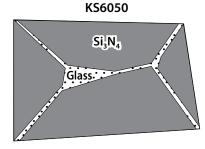


#### **Stable Machining of Cast Iron**

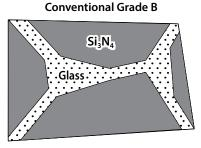
High fracture resistance and wear resistance by reducing the grain boundary phase and high aspect ratio structure of Si<sub>3</sub>N<sub>4</sub>

**Grain Boundary Phase Comparison** 

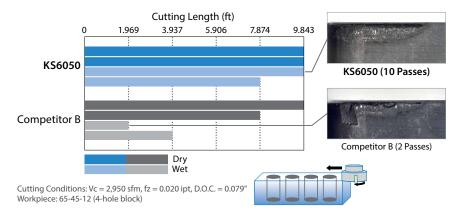
 Mechanical and thermal property is improved by controlling grain boundary phase

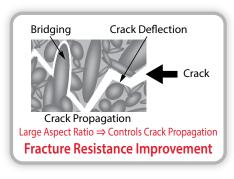


 The grain boundary phase contained a high proportion of glass, therefore its toughness will be weakened by cutting heat



Fracture Resistance Comparison (Internal Evaluation)





**CS7050** 

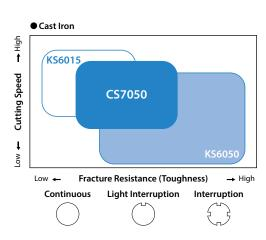
#### **High Speed Machining**

Improved coating adhesion provides better wear resistance

1

For High Speed Finishing of Cast Iron

Silicon nitride ceramic with CVD coating Ensures a higher level of productivity



#### **Inserts**

| Shape    |             | Part Number |                        | Edge<br>Prep. | Dimensions (in) |      |       |      | Silicon Nitride Ceramic |        | CVD Coated<br>Silicon Nitride<br>Ceramic |
|----------|-------------|-------------|------------------------|---------------|-----------------|------|-------|------|-------------------------|--------|--|
|          |             |             |                        |               | IC              | S    | D1    | RE   | KS6015                  | KS6050 | CS7050                                   |
| <b>•</b> |             | CNGA        | 432T00825              | T00825        | 1/2             | 3/16 | 0.203 | 1/32 | •                       | •      | •  |
|          |             |             | 433T00825              |               |                 |      |       | 3/64 |                         | •      | •  |
|          | <u>\$</u>   | CNG         | 432T00825              | T00825        | 1/2             | 3/16 | -     | 1/32 | •                       | •      | •  |
|          |             |             | 433T00825              |               |                 |      |       | 3/64 | •                       | •      | •  |
|          |             |             | 434T00825              |               |                 |      |       | 1/16 |                         | •      |  |
|          |             | RNG         | 43T00825               | T00825        | 1/2             | 3/16 | -     | -    | •                       | •      | •  |
|          |             | RNG         | 45T00825               | T00825        | 1/2             | 5/16 | -     | -    | •                       | •      | •  |
|          | S S         | SNGA        | 432T00825              | T00825        | 1/2             | 3/16 | 0.203 | 1/32 | •                       | •      | •  |
|          |             |             | 433T00825              |               |                 |      |       | 3/64 | •                       | •      | •  |
|          |             |             | 434T00825              |               |                 |      |       | 1/16 | •                       | •      | •  |
|          | XE 5        | SNG         | 432T00825              | T00825        | 1/2             | 3/16 | -     | 1/32 | •                       |        |  |
|          |             |             | 433T00825              |               |                 |      |       | 3/64 | •                       | •      | •  |
|          |             |             | 434T00825              |               |                 |      |       | 1/16 | •                       | •      | •  |
|          |             |             | 435T00825              |               |                 |      |       | 5/64 | •                       | •      | •  |
|          | 60°<br>IC S | TNGA        | 454T00825<br>332T00825 | T00825        | 3/8             | 3/16 | 0.150 | 1/16 | •                       | •      | •  |
|          |             |             |                        |               |                 |      |       |      |                         |        |  |
|          |             |             | 333T00825              |               |                 |      |       | 3/64 | •                       | •      | •  |
|          | 60° & S     | TNG         | 332T00825              | T00825        | 3/8             | 3/16 | -     | 1/32 | •                       | •      |  |
|          |             |             | 333T00825              |               |                 |      |       | 3/64 | •                       |        |  |

• : Standard Item

Inserts sold in 10 piece boxes



